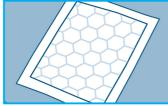




Fitting Guide

Preparation

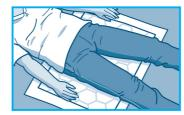




Open the product fully making sure that the waterproof back sheet is positioned on the bed and the soft white absorbent cushions are next to the skin.

Fitting





Position the person on the underpad.

Changing





Turn the person into the lateral position and roll up the used underpad towards the persons back.





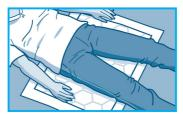
Unfold the new underpad, positioning it towards the back of the person.





Turn the person on to the underpad and ensure that the pad is lying flat on the bed. Remove the used product.





Lay the person in their original position.

Hints and Tips

Selection

Choose the correct product size and absorbency dependent on the clinical situation you are using the product in.

Leakage

Check that you have the correct size and absorbency of underpad for the situation it is being used in.

Disposal

- Roll up pads and dispose as per your Trust's clinical waste policy.
- Do not flush the pad down the toilet.



Attends Cover-Dri are tested and approved by proDERM, Institute for Applied Dermatological Research (does not include Cover-Dri Special Care).